

STRENGTHENING HORIZONS INVESTOR PRESENTATION

January 2025

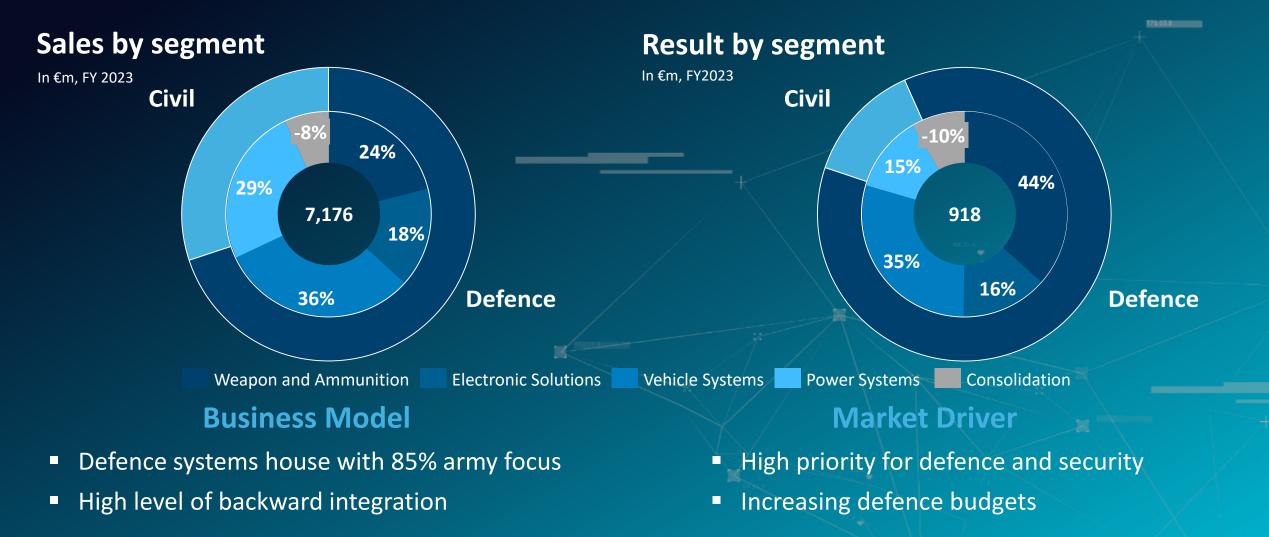


Content

1	Rheinmetall at a glance
2	Markets & Drivers
3	Four segments
4	Financials
5	Outlook
6	Appendix



Rheinmetall at a glance Selected key business highlights





Rheinmetall at a glance Four segments under one roof

Weapon and Ammunition

Defence

Mid & large caliber ammo Mid & large caliber weapons Explosives & Propulsions Protection Systems

Electronic Solutions

Defence

Integrated Electronic Systems Air Defence & Radar Systems Avionics Other projects

Vehicles Systems

Defence

Tactical Vehicles Logistic Vehicles Systems

Power

Civil

Air management Thermal management Electrification & Digitalization Hydrogen Trade Bearings Castings (50:50 JV) Invent



Rheinmetall at a glance Rheinmetall portfolio perfectly matches need for land warfare





Rheinmetall at a glance Rheinmetall's global production capacities





Rheinmetall at a glance

Defence projects with short-term implementation potential



Logistic vehicles

Ammunition



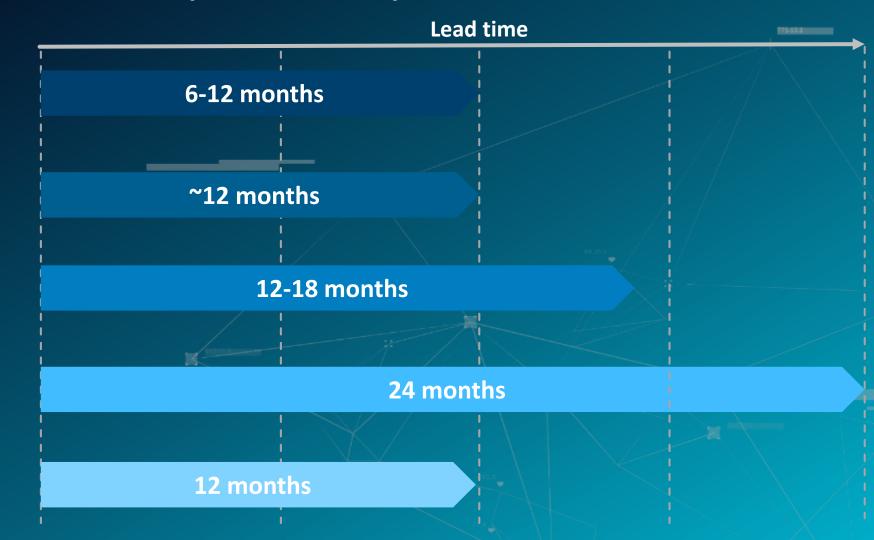
Medium weight wheeled



Medium weight tracked



Soldier systems





Rheinmetall at a glance ESG: Taking responsibility in a changing world

FRAME-WORKS & INITIATIVES



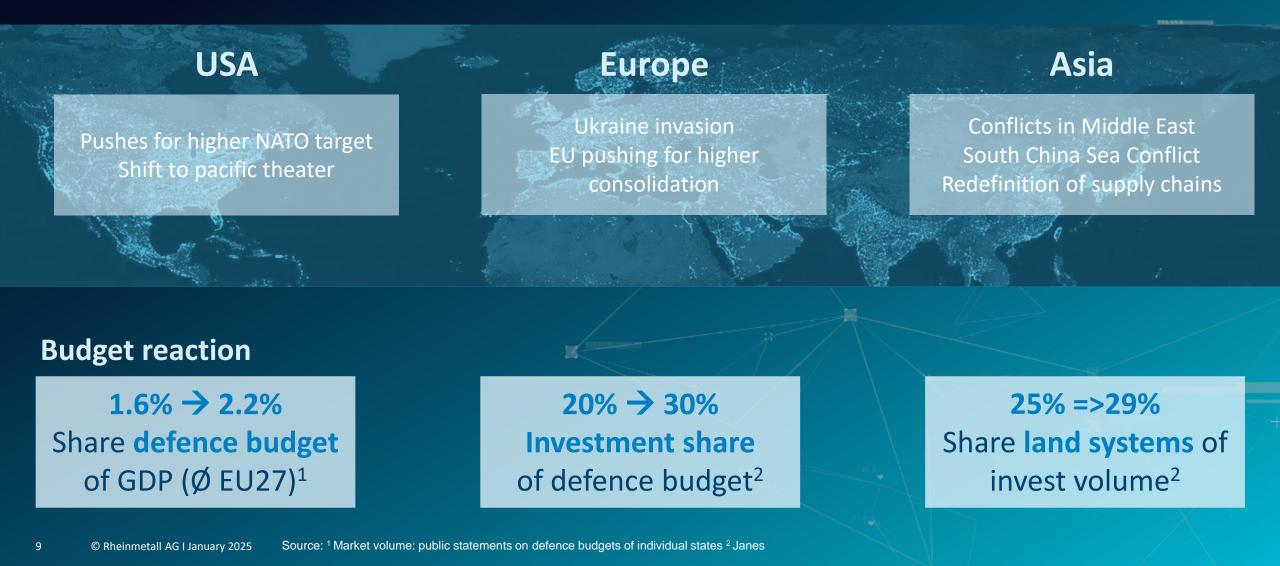
CSR-DIA ¹ Since 2017	GRI Since 2017	UN GC Joined in 2021	CDP Applied in 2021	LkSG 2023	CSRD Pending		
 ENVIRONMENT Carbon neutral in 2035² Improve energy efficiency Energy management certificates ISO 50001 Increase self-generation of renewables Switch to renewables Environmental certificates ISO 14001 Continuous reforestation of FoJaNa³ 		 SOCIAL Employee well-being Prioritizing employee well-being through occupational health programs Flexible work arrangements Health protection LTIR of 5.8 in 2023 Extend ISO 45001 certifications for OSH management Extensive and systematic protection of employees Diversity Promote diversity, equity and inclusion Best practices for female recruitment and careers 		(Since 2022 as part of the STI and since 2024 also part of the LTI remuneration package)			
MAIN RATINGS							
MSCI ESG: A	ISS ESG: C-		alytics ⁴ : S& I.6	P Global: 43	CDP ⁵ Climate Change B		

8 © Rheinmetall AG I January 2025

¹ CSR-DIA: Corporate Social Responsibility – Directive Implementation Act ² net CO₂ neutrality aligned with Paris Agreement and for scope 1 and 2 related to the Science Based Target Initiative (market based) ³ FoJaNa is Rheinmetall's 55 square kilometer testing range with nearly 90% forestry operations ⁴ last update 29th November 2024 ⁵ Based on 2023, currently being updated

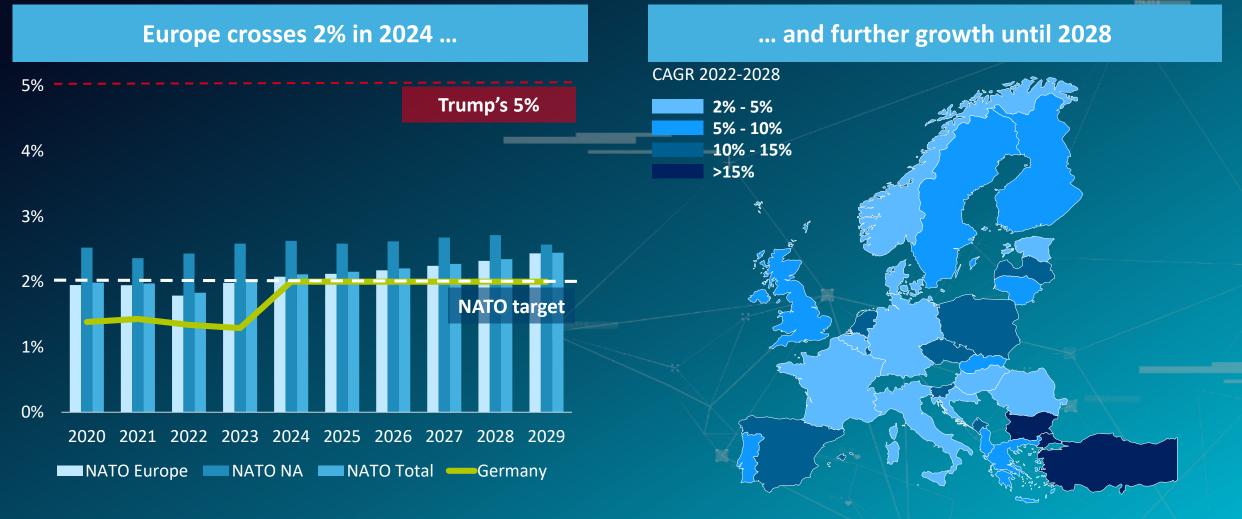


Markets & Drivers New reality is prompting Europe to increase their defence budgets






Markets & Drivers EU NATO countries increase spending by an additional €100bn until 2028





Markets & Drivers Significant reduction in export risk due to high NATO order backlog





Markets & Drivers: Italy New Italian JV increased market potential tenfold

MBT program in total ~€8bn

SUPPORT VEHICLES

~140 vehicles

PANTHER ~132 vehicles AICS* program in total ~€15bn

LYNX ~1,050 vehicles

ITALY + EXPORT + AMMUNITION In total €50bn over next 10 years



Markets & Drivers: United Kingdom

New Anglo-German defence cooperation creates new opportunities

GUNS in total ~0.5bn

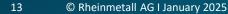
155mm Artillery

120mm Tank

Medium Calibre

POWDER in total >€2bn

AMMUNITIONS & VEHICLES in total ~€5bn



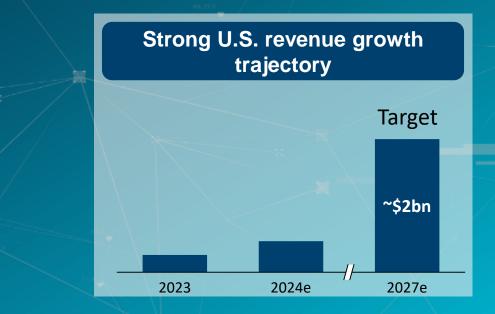


Markets & Drivers: USA

U.S. market entry is a major strategic shift



- U.S. market entry diversifies Rheinmetalls global portfolio
- ARD¹ introduces technology that aligns with key U.S. needs
- New element of competition in the U.S. market
- Gigantic order potential









Markets & Drivers: USA Ambition is to quadruple sales over the coming years

Continue organic and inorganic investment to catalyze growth

Effectively integrate Loc Performance and realize growth synergies

Execute key captures

Aggressively pursue opportunities to achieve growth across wider portfolio



Markets & Drivers: Ukraine

Rheinmetall is the leading industrial defence partner of Ukraine

Total orders since 2022 **~€6bn**

+1.4m rounds of ammunition 5H delivered H

> +110 systems of air defence, SatCom and UAVs delivered

+3 service hubs +1 JV RhuDI

+250 armored vehicles delivered

+300 trucks delivered



Markets & Drivers: Ukraine Lessons learned from the war in Ukraine

- Return to high intensity conventional warfare
- Enormous demand for munitions
- Air force alone does not win wars
- European land forces are inadequately equipped
- GDP target of defence spending of at least 2% necessary

- Passive and active protection (top attack protection) is a decisive combat advantage
- Local maintenance hub important to reduce repair times
- Gun- and rocket-based air defence is crucial
- Resilience against electronic warfare



Markets & Drivers: Ukraine

First industry partner with local footprint in Ukraine





Markets & Drivers: Cooperations Forging new and strengthening existing alliances

LOCKHEED MARTIN

Air defence, missiles, aeronautic systems, simulation & training

Honeywell Various technology areas, e.g. new visual systems for tactical vehicles

Auterion Drone technology

ANDURIL Counter small Unmanned Aerial Systems - C-sUAS

Elbit Systems™

Automated 155mm L52 wheeled self-propelled howitzer



NORTHROP GRUMMAN F-35



ICEYE SAR satellites UVISION Loitering munition



Markets & Drivers: Cooperations Successful cooperation with Lockheed Martin enters next phase





Segment VEHICLE SYSTEMS

2027 Sales potential €8-9bn

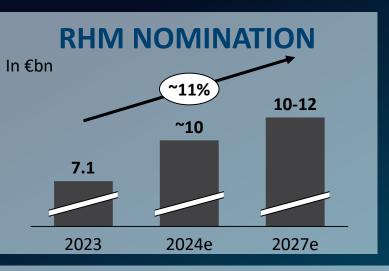


13-15%

2027e

Four segments: Vehicle Systems

Multiple programs enter ramp-up phase and create leverage



TOP PROJECTS

- Panther KF51 Hungary
- XM30 USA
- Common Tactical Truck USA
- Trucks Germany
- Caracal Germany & Netherlands
- Lynx Hungary
- Italian tactical vehicles (Lynx & Panther)



Key competitors

Logistic Vehicles

Tactical Vehicles

Scania, IVECO, Daimler,

BAE Systems, KNDS, General

Dynamics, Hanwha, Patria

ARQUUS, Oshkosh

MARKET PROFILE

Differentiators

- International footprint
- Broad product portfolio
- System integrator
- Modular and open architecture
- Excellent engineering
- Know-How & capabilities

Value proposition

OPERATING MARGIN

~2pp

12-13%

2024e

12%

2023

- High vertical integrated vehicle production
- Diverse portfolio of operationally proven wheeled and tracked vehicles

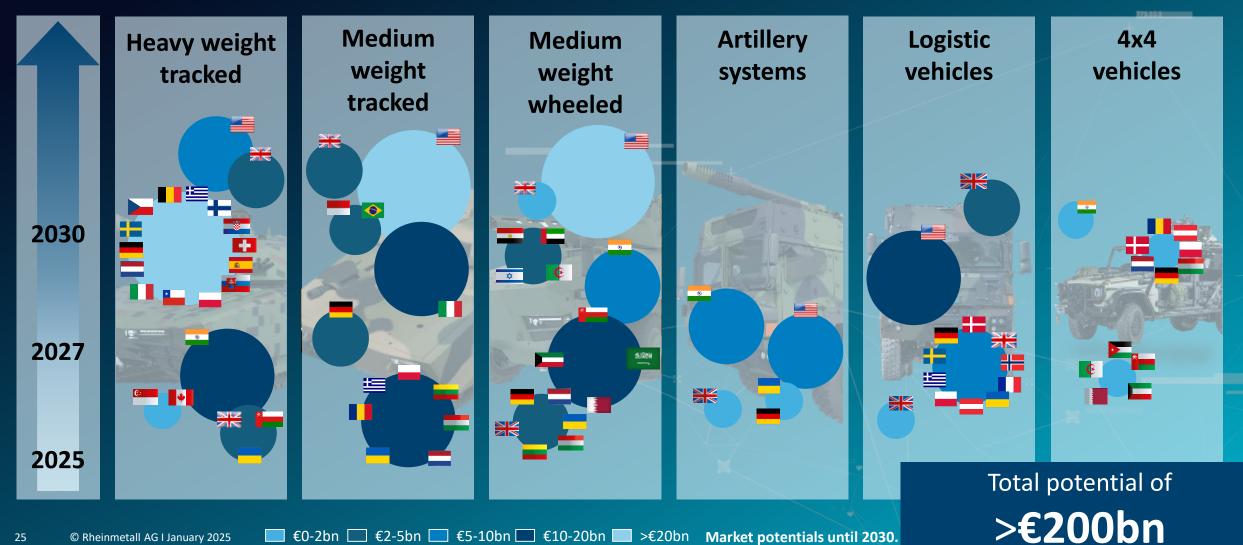


Four segments: Vehicle Systems <u>Selected</u> product overview





Four segments: Vehicle Systems **Gigantic demand for vehicles of all kinds**





Four segments: Vehicle Systems Re-scoped Boxer business opens new possibilities

- Growing demand for wheeled tactical vehicles
- Boxer well positioned to participate in this growth
- Boxer orders will be handled by ARTEC*

Total order potential of up to **~€15bn** over the next 10 years



Heavy Weapon Carrier e.g. GER, NL, UK, RoW



RCH 155 e.g. GER, NL, UK, Ukraine, USA, RoW



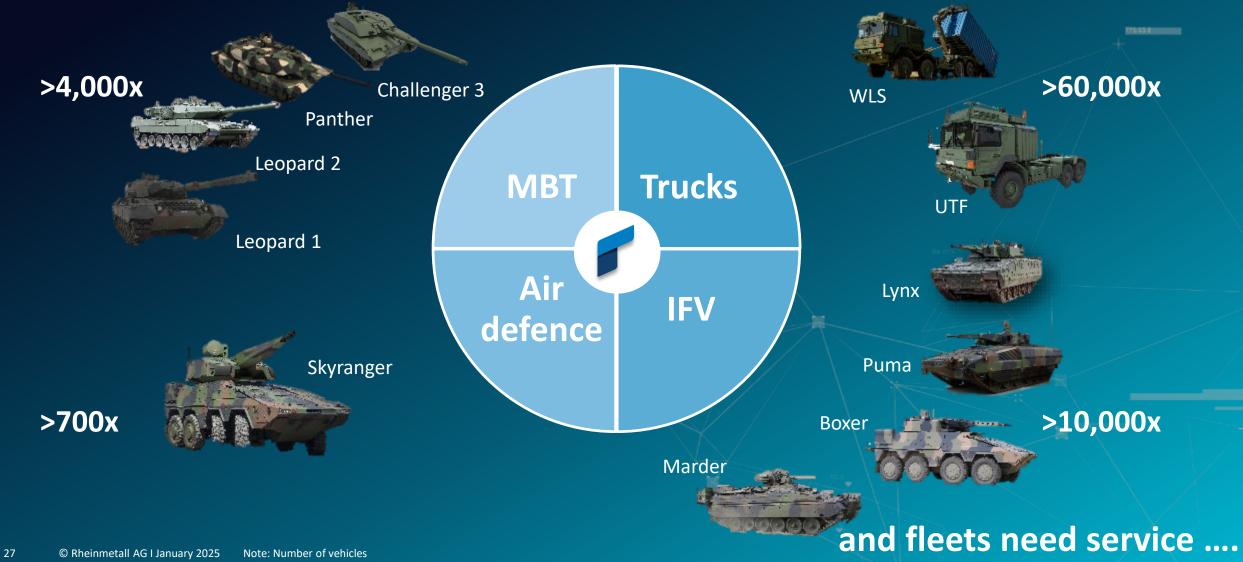
BOXER MIV e.g. GER, UK



Wheeled IFV e.g. GER, NL



Four segments: Vehicle Systems Rheinmetall to create one of the biggest military vehicle fleets





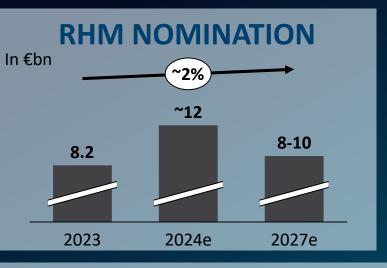
Segment

WEAPON AND AMMUNITION

2027 Sales potential €6-7bn



Four segments: Weapon and Ammunition Transforming backlog into profitable sales



TOP PROJECTS

- Large-scale 155mm artillery ammunition capacity increases (i.e. Unterlüß)
- 130mm smooth-bore tank gun testing and ammunition development
- Next generation 155mm howitzer L60 development and testing
- F-35 25mm ammunition under discussion
- Rocket motors



Key competitors

Nexter, Plasan,

General Dynamics

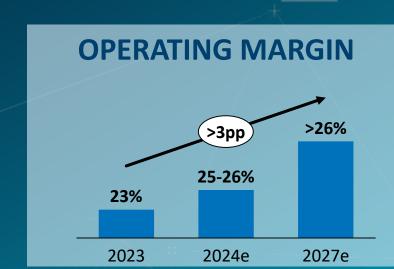
Protection Systems

Propulsion Systems

Weapon and Ammunition

Elbit, TenCate, Nammo

Eurenco, Explosia, Milan Blagojević



MARKET PROFILE

Differentiators

- International footprint
- Broad product portfolio
- System integrator
- Modular and open architecture
- Excellent engineering
- Know-How & capabilities

Value proposition

- Leading global technology provider
- High economies of scale
- Fully integrated supply-chain (full-shot)
- Supreme battle-proven gun technologies

29 © Rheinmetall AG I January 2025 Note: Growth in CAGR



Four segments: Weapon and Ammunition Selected product overview





Four segments: Weapon and Ammunition Long-term growth through capacity increases in the existing portfolio 775.65.8 Others Bombs Protection Propulsion 12 €6-7bn Direct Fire ~€2.8bn Small/Med Cal. €1.8bn €1.2bn - Artillery Guidance 2021 PY 2027 2030 2024 2023 Market potentials until 2030.



Four segments: Weapon and Ammunition

Establishing Rheinmetall as a power house for rocket motors

- Two main suppliers Lockheed Martin (HIMARS) and Elbit (PULS)
- EXPAL acquisition opened rocket artillery market in Europe to Rheinmetall
- New German capacity in Unterlüss

Total production capacity of **up to 5,000 t** rocket motor propellants p.a.



Total potential of **~€3.5bn** p.a.



Plant engineering

Four segments: Weapon and Ammunition

Strengthening Europe's full shot capacity for 155mm artillery

Scaling footprint

Artillery Ammunition Systems with 30 to 75km+ in range



Boosting systems

Shell forging



Agreement signed



Four segments: Weapon and Ammunition On our way to mass production!





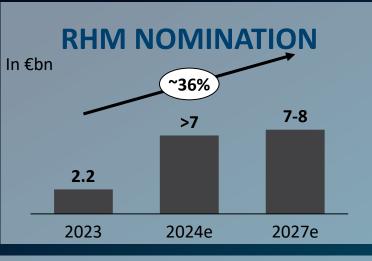
Segment ELECTRONIC SOLUTIONS

2027 Sales potential €4-5bn



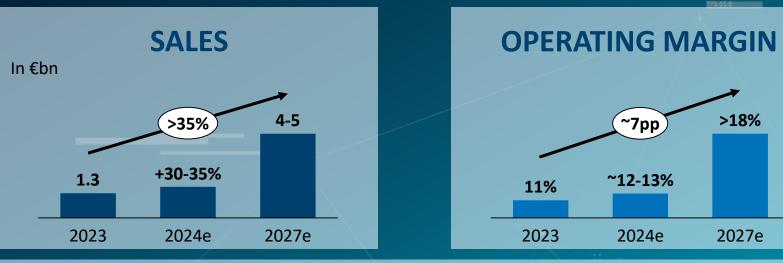
Four segments: Electronic Solutions

Air defence and digitalization drive sales to new heights



TOP PROJECTS

- European Sky Shield Initiative / Skyranger
- NNbS (Nah- und Nächstbereichsschutz / Short-Range Air defence in Germany)
- F-35 center fuselage
- Digitalization of the Army in Germany, Hungary, final down selection phase in Australia



Key Competitors

- Integrated Electronic Systems
 Hensoldt, Elbit, Thales
- Air Defence Norinco, Rosoboron, GDLS
- Technical Publications
 CONDOK, ESG

MARKET PROFILE

Differentiators

- International footprint
- System integrator
- Modular and open architecture
- Excellent engineering
- Know-How & capabilities

Value proposition

- Sensing the battlefield (Superior situational awareness and intelligence)
- Connecting the battlefield (Digitalization, networking, sensor 2 shooter chains)
- Dominating the battlefield (Smart effects, automation, intelligent empowerment)



Four segments: Electronic Solutions Selected product overview





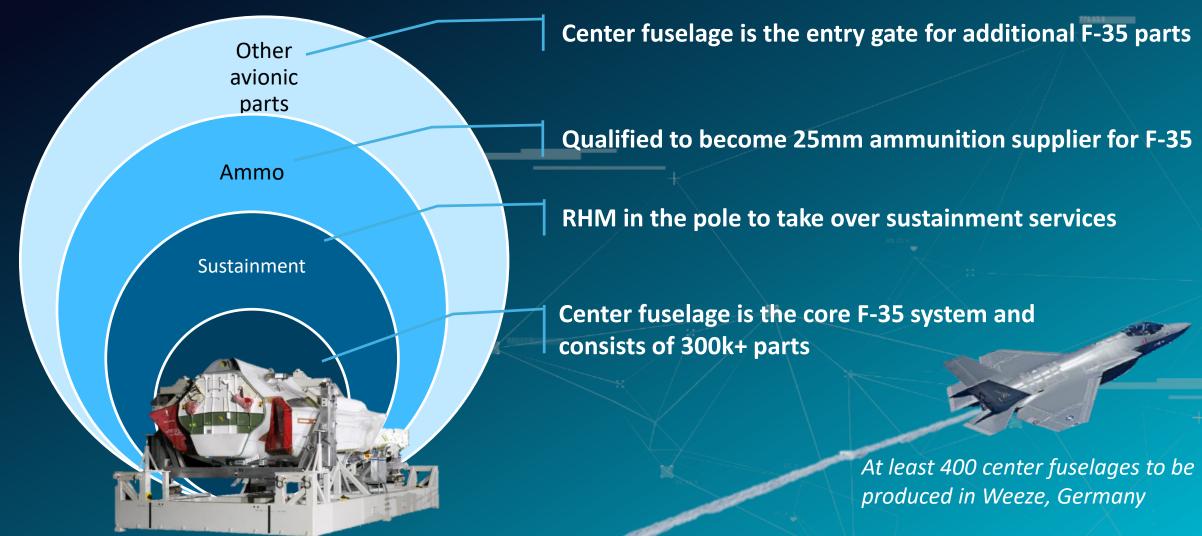
Four segments: Electronic Solutions New challenges on the battlefield create huge opportunities



38 © Rheinmetall AG I January 2025



Four segments: Electronic Solutions F-35 center fuselage as nucleus to grow domain air





Four segments: Electronic Solutions

Rheinmetall's market leading gun technology is set for VSHORAD

Strong interest in ESSI and beyond!





Four segments: Electronic Solutions Evolution of warfare will drive growth in the digitalization business

Potential until 2030D-LBO~€1bnTAWAN~€7.5bnIdZ>€2.5bnOTHERS~€4bn

Total market potential: >€15bn





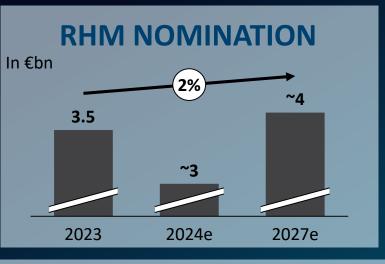
Segment

POWER SYSTEMS

2027 Sales potential €2-2.5bn



Four segments: Power Systems Defying a challenging macro environment



TOP PROJECTS

- One face to the customer
- Holistic portfolio for ICE and BEV applications and beyond
- Combining knowledge and expertise
- Technology mergers for more efficient R&D
- Cost reductions and organizational synergies



Key Competitors

Actuators: Bosch, Conti

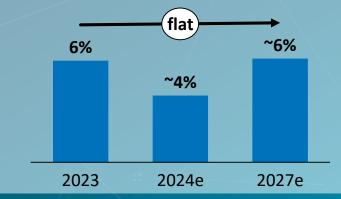
AES / CDS*: BorgWarner, Valeo

Solenoid Valves: Bitron, Denso

• Other: Daido, Tenneco, Mahle

Pump Technology: Hella, Magna

OPERATING MARGIN



MARKET PROFILE

Differentiators

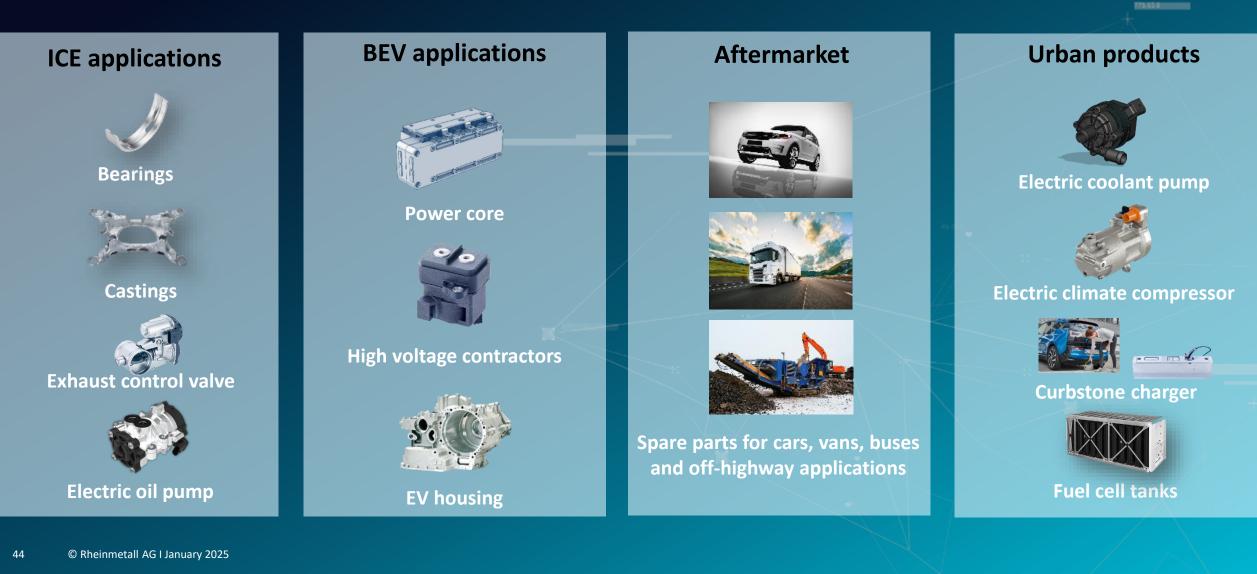
- Wide technology portfolio
- Extensive material, friction reduction and surface treatment know-How
- Global footprint with broad aftermarket network
- Lightweight technologies: materials and structures

Value proposition

- Leading European Tier-1 supplier
- Technology transfer creates new business opportunities



Four segments: Power Systems <u>Selected</u> product overview





Four segments: Power Systems Continuous transformation of our civil business

Optimization continues

New divisional set-up

Disposal of the piston business

Addressing new markets

Warm house Curbstone chargers





Large-bore pistons Small-bore pistons



Materials & Trade and Sensor & Actuators merged into Power Systems



Portfolio management Potential reassignment of civil capacities

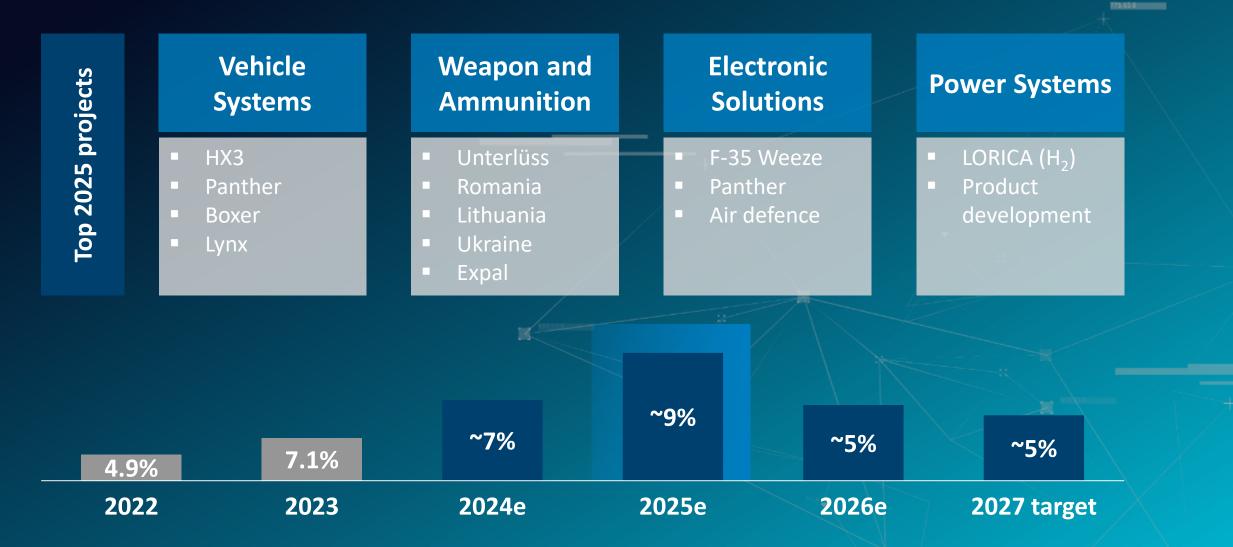


Financials Maintaining a balanced capital allocation



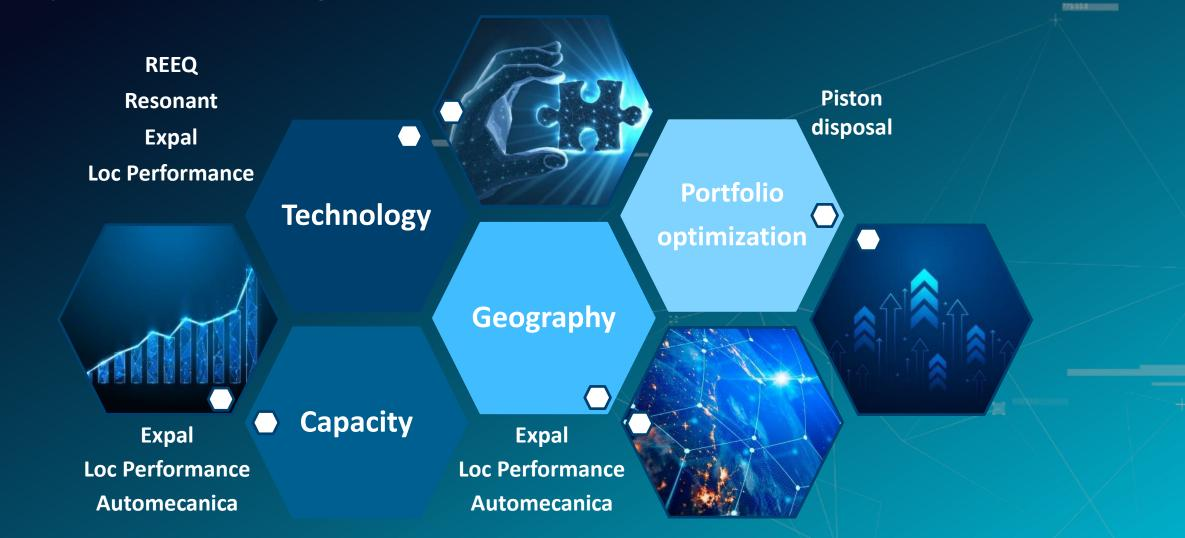


Financials Growth enabling Capex



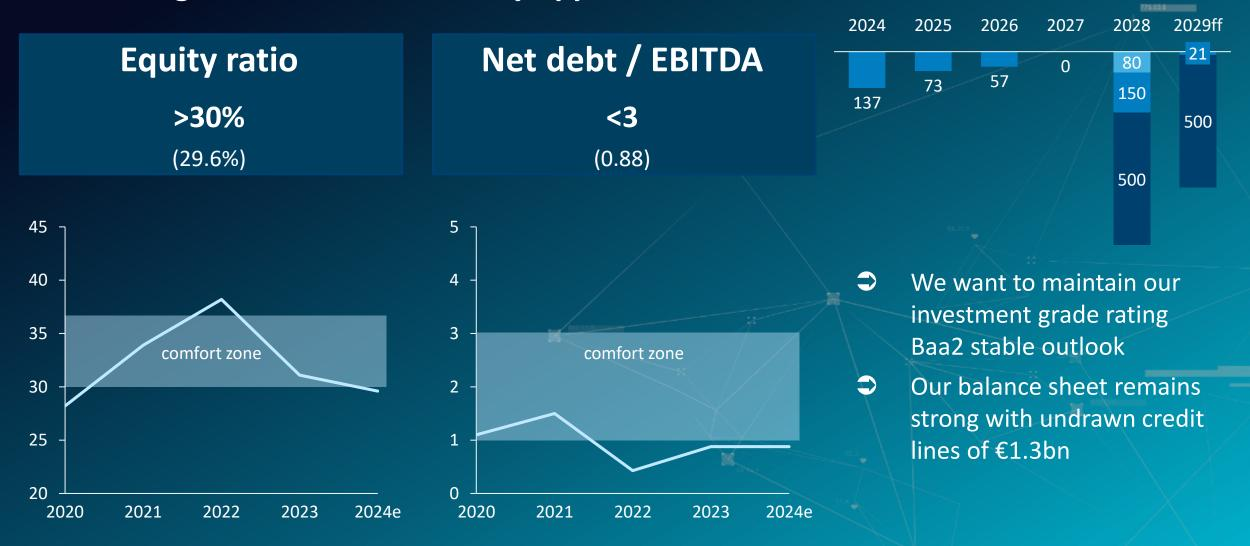


Financials Four key criteria for strategic M&A



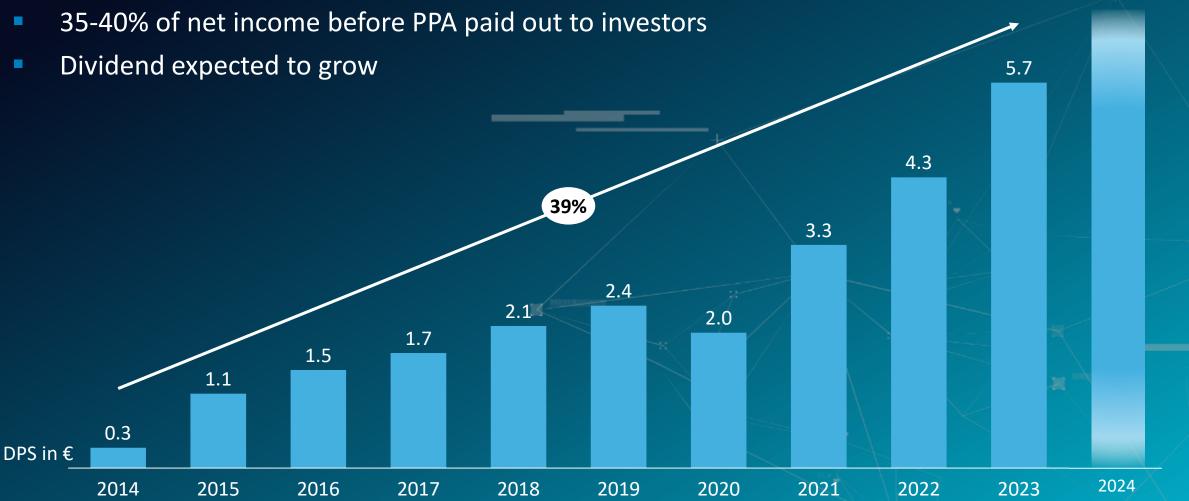


Financials Low leverage ratio allows us to stay opportunistic





Financials Strong dividend growth rate over the last decade





775.65.8

Outlook Solid growth and profitability 2027

	2027e	2024e	2023
Sales	~€20bn	~€10bn	€7.2bn
Operating margin	~18%	~15%	12.8%
Cash conversion rate* (OFCF to operating result)	>40%	≥40%	~39%



Outlook Solid growth and profitability 2027 Operating result by segment Sales ~€20bn **Group targets Operating margin ~18%** CCR >40% **~**18% Operating margin target 2027 >26% >18% 13-15% 6% W+A ES VS PS Sales €6-7bn €4-5bn €8-9bn ~€2bn

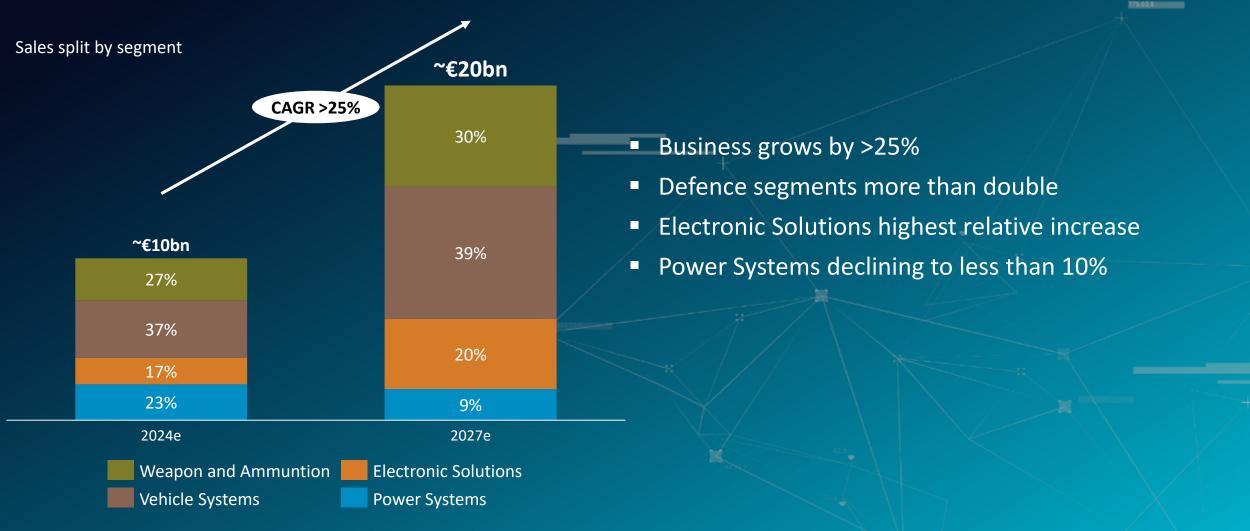
© Rheinmetall AG I January 2025

52

Legend: Width of rectangles represents expected sales in 2027. The size of the rectangles represents the operating profit margin. Consolidation reflected. All data showing continuing operations only



Outlook Accelerated defence growth continues over the next years



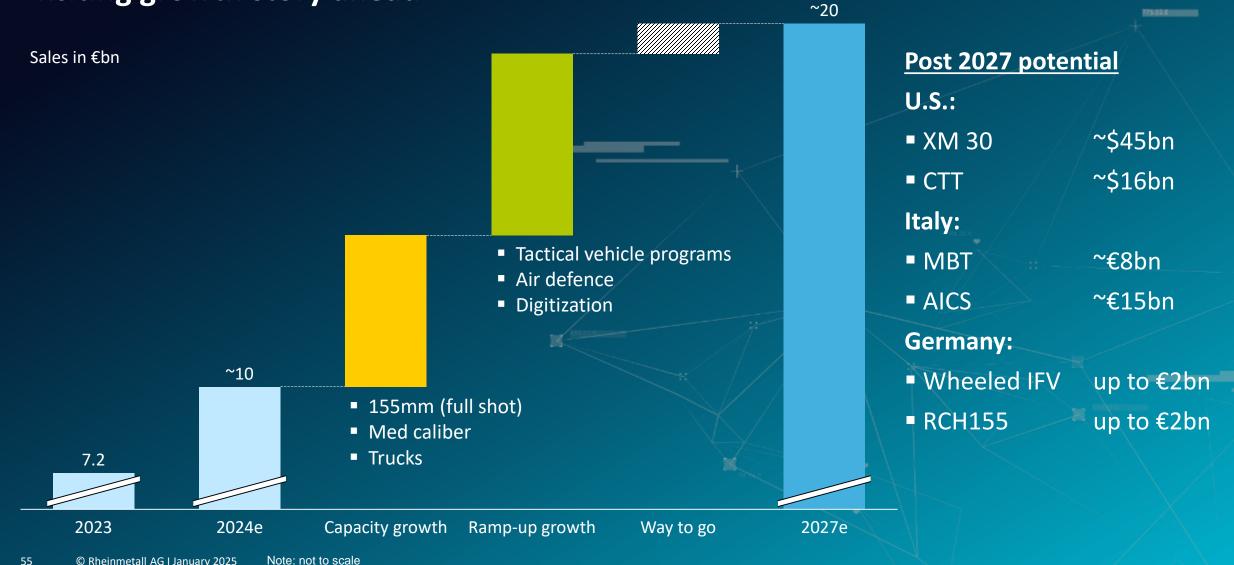


Outlook Strong pipeline with multi-billion projects ahead





Outlook **Exciting growth story ahead**





776.65.8

Next events and IR contacts

Financial calendar and next events

Documents



Click or scan



IR contacts

Dirk Winkels, Head of Investor Relations Tel: +49 162 2688921 Email: <u>dirk.winkels@rheinmetall.com</u>

Anika Marker, Investor Relations Manager Tel: +49 171 4174060 Email: <u>anika.marker@rheinmetall.com</u>

Carl-Philip Schniewind, Investor Relations Manager Tel: +49 175 2453310 Email: <u>carl-philip.schniewind@rheinmetall.com</u>

Rosalinde Schulte, Investor Relations Assistant Tel: +49 211 4734718 Email: <u>rosalinde.schulte@rheinmetall.com</u>



Key figures

		2023	2022	2021	2020 ¹	2019
SALES/EARNINGS						775.05.8
Sales	€ million	7,176	6,410	5,658	5,405	6,255
Of which generated abroad	%	76.0	70.5	65.9	64.4	68.9
Operating result ^{3, 6}	€ million	918	769	594	446	505
Operating margin ⁶	%	12.8	12.0	10.5	8.3	8.1
EBIT pre PPA	€ million	968	747			
EBIT ⁶	€ million	897	738	608	398	512
EBIT margin ⁶	%	12.5	11.5	10.8	7.4	8.2
EBT 6	€ million	815	718	582	367	477
Earnings from continuing operations 6	€ million	630	534	432	284	
Earnings from discontinued operations 6	€ million	(44)	-6	(100)	(283)	
Earnings after taxes 6	€ million	586	540	332	1	354
Return on capital employed (ROCE) 4, 6	%	19.9	21.4	19.5	11.8	15.4
CASH FLOW						
Cash flow from operating activities	€ million	743	174	690	453	602
Cash flow from investments	€ million	(398)	(349)	(271)	(237)	(288)
Operating free cash flow	€ million	344	(175)	419	<u> </u>	314
Of which continuing operations ⁶	€ million	356	<u>(151)</u>	458	230	
Of which discontinued operations ⁶	€ million	(12)	(24)	(38)	(13)	
STATEMENT OF FINANCIAL POSITION (12/31)						
Equity 6	€ million	3.643	3,090	2,620	2.053	2.272
Total assets ⁶	€ million	11,707	8,096	7,734	7,267	7,415
Equity ratio ⁶	<u> </u>	31.1	38.2	33.9	28.2	30.6
Cash and cash equivalents	⁄₀ € million	850	545	1,039	1,027	920
Total assets less cash and cash equivalents 6	€ million	10,858	7,551	6,695	6,240	6,496
	e minori	10,000	1,331	0,090	0,240	
Net financial debt (-)/Net liquidity (+) 5	€ million	(1,063)	(426)	118	4	(52)
	eminon	(1,003)	(420)		+ +	(32)
HUMAN RESOURCES (FTE 12/31)						
Germany	FTE	13,449	12,768	11,979	11,592	11.587
Foreign	FTE	14,606	12,718	11,966	11,675	12,193
Rheinmetall Group	FTE	28,054	25,486	23,945	23,268	23,780
Of which continuing operations	FTE	24,753	21,788	20,185	19,500	
Of which discontinued operations	FTE	3,301	3.697	3,760	3,768	

1 The previous year's figures for the comparative period 2020 have been restated accordingly, applying IFRS 5

2 Carrying amounts adjusted due to the change in measurement of operating land

3 The definition of the key finacial management indicator operating result was adjusted retrospectively in the third quarter of 2023. The figure for the previous year 2022 was also adjusted accordingly. 4 EBIT/average capital employed. The prior-year figure for 2021 has been adjusted to reflect the new calculation methodology.

5 Financial liabilities less cash and cash equivalents

6 The figures for the previous year 2022 were restated as a result of the amended schedule for the disposal of and the retrospective at-equity valuation of the investment in Shriram Pistons & Rings Ltd.



Balance sheet

€ million	12/31/2023	12/31/2022
Assets		
Goodwill	1,125	483
Other intangible assets	952	338
Right-of-use assets	271	209
Property, plant and equipment	1,370	1,137
Investment property	22	24
Investments accounted for using the equity method ¹	373	442
Other non-current assets	339	187
Deferred taxes	164	98
Non-current assets ¹	4,615	2,918
Inventories	3,244	1,976
Contract assets	516	362
Trade receivables	2,021	1,548
Other current assets	251	242
Income tax receivables	13	23
Securities held for trade		132
Cash and cash equivalents	850	545
Assets held for sale ¹	196	349
Current assets ¹	7,092	5,178
Total assets ¹	11,707	8,096

€ million	12/31/2023	12/31/2022
Equity and liabilities		
Share capital	112	112
Capital reserves	676	566
Retained earnings ¹	2,533	2,147
Treasury shares	(5)	(6)
Rheinmetall AG shareholders' equity ¹	3,316	2,819
Non-controlling interests	327	271
Equity ¹	3,643	3,090
Provisions for pensions and similar obligations	562	484
Other non-current provisions	ex.25.9 230	205
Non-current financial debts	1,503	517
Other non-current liabilities	51	56
Deferred taxes	260	78
Non-current liabilities	2,605	1,341
Other current provisions	690	674
Current financial debts	410	454
Contract liabilities	2,594	1,120
Trade liabilities	1,222	931
Other current liabilities	274	200
Income tax liabilities	108	67
Liabilities directly associated with assets held for	sale 161	220
Current liabilities	5,459	3,665
Total equity and liabilities ¹	11,707	8,096



Income statement

Income statement of the Rheinmetall Group for fiscal 2023		775.05.8
€ million	2023	2022
Sales	7,176	6,410
Changes in inventories and work performed by the enterprise and capitalized	696	153
Total operating performance	7,872	6,563
Other operating income	153	221
Cost of materials	3,935	3,183
Personnel costs	2,047	1,836
Amortization, depreciation and impairment	308	249
Other operating expenses	889	768
Result from investments accounted for using the equity method ¹	57	39
Other financial result	(6)	(48)
Earnings before interest and taxes (EBIT) ¹	897	738
Interest income	29	12
Interest expenses	111	32
Earnings before taxes (EBT) ¹	815	718
Income taxes	(185)	(183)
Earnings from continuing operations ¹	630	534
Earnings from discontinued operations	(44)	6
Earnings after taxes ¹	586	540
Of which:		
Non-controlling interests	51	66
Rheinmetall AG shareholders ¹	535	474
	C 10 00	C 10 04
Basic earnings per share ¹	€ 12.32	€ 10.94
Basic earnings per share from continuing operations ¹	€ 13.34	€ 10.80
Basic earnings per share from discontinued operations ¹	€ (1.02)	€ 0.14
Diluted earnings per share ¹	€ 12.07	€ 10.94
Diluted earnings per share from continuing operations ¹	€ 13.02	€ 10.80
Diluted earnings per share from discontinued operations ¹	€ (0.95)	€ 0.14
Diaced currings per share non discontinued operations	C (0.33)	X C 0.14



Cashflow statement

Statement of cash flows of Rheinmetall Group for fiscal 2023

€ million	2023	
Earnings after taxes ¹	586	
Amortization/depreciation/impairment of property, plant and equipment, intangible assets and investment property	308	
Impairment/reversal of impairment of non-current assets of discontinued operations1	63	
Allocation of CTA assets to secure pension and partial retirement obligations	(20)	
Proceeds from reimbursements of pension payments made from CTA assets	8	
Other changes in pension provisions	(48)	
Income/expenses from disposals of non-current assets	(59)	
Changes in other provisions	29	
Changes in working capital	(217)	
Changes in receivables, liabilities (without financial debt) and prepaid & deferred items	39	
Pro rata income/loss from investments accounted for using the equity method ¹	(4)	
Dividends received from investments accounted for using the equity method	29	
Other non-cash expenses and income	28	
Cash flow from operating activities ²	743	
Of which continuing operations	740	
Of which discontinued operations	3	K
Investments in property, plant and equipment, intangible assets and investment property	(398)	
Cash inflows/outflows from the disposal of property, plant and equipment, intangible assets and investment property	2	
Cash inflows from disinvestments in consolidated companies and financial assets	155	
Cash inflows/outflows for investments in consolidated companies and financial assets	(1,064)	
Cash in-/outflows from/for securities held for trade	130	
Cash flow from investing activities	(1,175)	
Of which continuing operations	(1,224)	
Of which discontinued operations	49	

	226,65,9	
Dividends paid out by Rheinmetall AG	(187)	(143)
Other profit distributions	(3)	(6)
Increase in shares in consolidated subsidiaries	21	1
Borrowing of other financial debts	279	249
Repayment of other financial debts	(357)	(232)
Cash inflows from the issuance of convertible bonds - Addition to equity	113	
cash inflows from the issuance of convertible bonds - Fair value financial liability	887	
ransaction costs for the issuance of convertible bonds	(7)	
Cash flow from financing activities	746	(131)
Of which continuing operations	721	(65)
Of which discontinued operations	26	(66)
Changes in cash and cash equivalents	314	(491)
Changes in cash and cash equivalents due to exchange rates	(9)	1
otal change in cash and cash equivalents	305	(490)
Dpening cash and cash equivalents January 1	568	1,058
Closing cash and cash equivalents December 31	873	568
Closing cash and cash equivalents December 31 from discontinued operations	23	23
Cash and cash equivalents as per consolidated statement of financial position	850	545
December 31		

1 The figures for the previous year were restated as a result of the amended schedule for the disposal of and the retrospective at-equity valuation of the investment in Shriram Pistons & Rings Ltd. 2 Of which: Net interest of €-43 million (previous year: €-11 million), net income taxes of €-157 million (previous year: €-154 million)

202 54 24

(62

(507 (39

17

(349

2 (205)

(534) (512)



775.65.8

Convertible bonds

	Transaction Terms					
Execution Date	31-Jan-23 Effective Da	ate 07-Feb-23				
Total Deal Size	€1.0bn (split in 2 equally size	€1.0bn (split in 2 equally sized series)				
Underlying Shares	3.2m Shares / 7.4% Share C	3.2m Shares / 7.4% Share Capital				
Tenor	Series A: 5 Years	Series B: 7 Years				
Series Issue Size	€500m	€500m				
Coupon	1.875%	2.250%				
	Interest is payable semi-annually, firstly due on 07-Aug-23					
Premium	45%	45%				
Conversion Price	€309.90					
Dividend Protection	Above an increasing reference dividend schedule (FY22: €4.10, FY23: €5.20, thereafter: €6.60 p.a.)					

Highlights

- Dual-tranche structure to spread out maturities
- Multiple oversubscription during book-building
- Attractive funding due to annual cash savings of above 2% p.a. vs. comparable straight bonds cash out



Derivation of diluted earnings per share

Derivation of diluted earnings per share						
	Continuing Operations	Discontinued Operations	2023	Continuing Operations	Discontinued Operations	2022
Earnings after taxes in € million - Rheinmetall AG shareholders¹	579	(44)	535	468	6	474
Adjustment for interest expense in respect of the convertible bond in € million	35	-	35	-	-	-
Tax effects on the adjustment for interest expense in respect of the convertible bond and on the effect on personnel expenses in € million	(10)	-	(10)	-	-	-
Diluted earnings after taxes in € million - Rheinmetall AG shareholders¹	603	(44)	559	468	6	474
Weighted number of shares in millions - basic		43.41			43.36	
Effect from the potential conversion of the convertible bond in millions		2.93			-	
Weighted number of shares in millions - diluted	46.34		43.36			
Basic earnings per share ¹	€ 13.34	€ (1.02)	€ 12.32	€ 10.80	€ 0.14	€ 10.94
Diluted earnings per share ¹	€ 13.02	€ (0.95)	€ 12.07	€ 10.80	€ 0.14	€ 10.94

^a The figures for the previous year were restated as a result of the amended schedule for the disposal of and the retrospective at-equity valuation of the investment in Shriram Pistons & Rings Ltd.



Disclaimer

This presentation contains "forward-looking statements" within the meaning of the US Private Securities Litigation Reform Act of 1995 with respect to Rheinmetall's financial condition, results of operations and businesses and certain of Rheinmetall's plans and objectives. These forward-looking statements reflect the current views of Rheinmetall's management with respect to future events.

In particular, such forward-looking statements include the financial guidance contained in the outlook.

Forward-looking statements are sometimes, but not always, identified by their use of a date in the future or such words as "will", "anticipates", "aims", "could", "may", "should", "expects", "believes", "intends", "plans" or "targets". By their nature, forward-looking statements are inherently predictive, speculative and involve risk and uncertainty because they relate to events and depend on circumstances that will occur in the future. There are a number of factors that could cause actual results and developments to differ materially from those expressed or implied by these forward-looking statements. In particular, such factors may have a material adverse effect on the costs and revenue development of Rheinmetall. Further, the economic downturn in Rheinmetall's markets, and changes in interest and currency exchange rates, may also have an impact on Rheinmetall's business development and the availability of financing on favorable conditions. The factors that could affect Rheinmetall's future financial results are discussed more fully in Rheinmetall's most recent annual and quarterly reports which can be found on its website at www.rheinmetall.com.

All written or oral forward-looking statements attributable to Rheinmetall or any group company of Rheinmetall or any persons acting on their behalf contained in or made in connection with this presentation are expressly qualified in their entirety by factors of the kind referred to above. No assurances can be given that the forward-looking statements in this presentation will be realized. Except as otherwise stated herein and as may be required to comply with applicable law and regulations, Rheinmetall does not intend to update these forward-looking statements and does not undertake any obligation to do so.

This presentation does not constitute an offering of securities or otherwise constitute an invitation or inducement to any person to underwrite, subscribe for or otherwise acquire or dispose of securities in Rheinmetall AG or any of its direct or indirect subsidiaries.

Rheinmetall AG and its affiliates are neither associated with nor provide any support to American Depository Receipts programs (ADR) or comparable offerings or investment schemes related to shares in Rheinmetall AG in the United States of America or any other jurisdiction. Therefore, neither Rheinmetall AG nor any of its affiliates has and or will accept any responsibility or liability whatsoever in relation to such ADR programs or comparable investment schemes.

Please note that all figures in this presentation have been rounded on a standalone basis. This can result in minor differences when adding figures together or calculating % shares.



TAKING RESPONSIBILITY IN A CHANGING WORLD