



# **Capital Markets Day 2013 International Partner for Security and Mobility**

Helmut P. Merch

© Rheinmetall 2013





## What's on the CMD agenda? Objectives of this presentation

Provide a brief overview on group financials as of H1

Submit a further update on progress of the restructuring programs

Explain the reasons for the operational underperformance in 2013

Reveal the major drivers and required conditions to achieve our targets 2015

Provide more insight into the Defence business





## What's on the CMD agenda?

#### **Objectives of this presentation**

#### Provide a brief overview on group financials as of H1

Submit a further update on progress of the restructuring programs

Explain the reasons for the operational underperformance in 2013

Reveal the major drivers and required conditions to achieve our targets 2015

Provide more insight into the Defence business

Capital Markets Day 12/13 September 2013

© Rheinmetall 2013

3





#### H1 2013 in detail

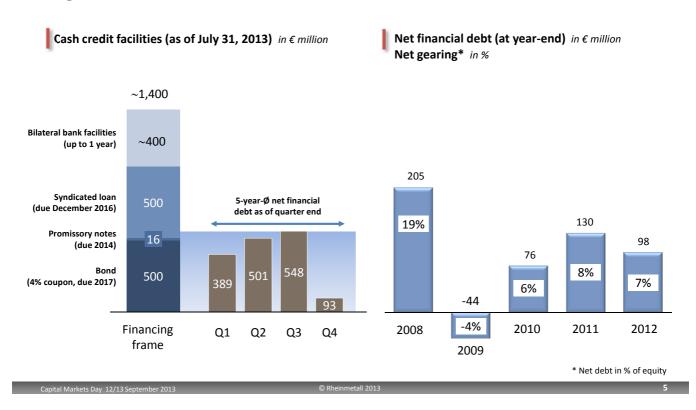
## Sales decreased, EBIT down, free cash flow from operations improved

Rheinmetall Group in € million	H1 2012*	H1 2013	∆ H1 2013/ H1 2012
Sales	2,253	2,062	- 191
Operational earnings (EBIT before special items)	92	29	- 63
Special items (one-offs, restructuring costs)	31	- 47	- 78
EBIT (reported)	123	- 18	- 141
Group net income	72	- 45	- 117
Earnings per share in €	1.94	- 0.66	- 2.60
Cash flow	162	46	- 116
Free cash flow from operations	- 297	- 174	+ 123
Employees	21,690	21,596	- 94

- Lower sales and EBIT due to Defence
- Free cash flow from operations improved due to lower working capital
- Restructuring program in progress: costs of € 47 million booked

#### Solid balance sheet

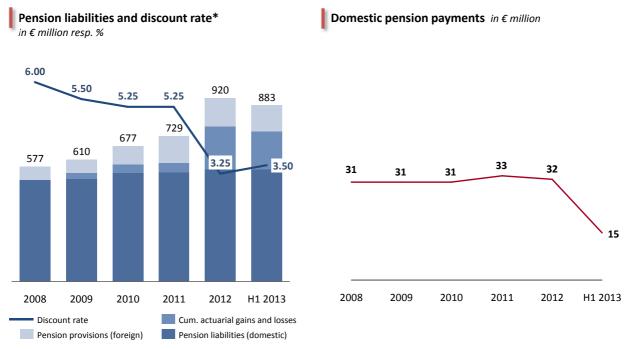
### High cash credit facilities and low net financial debt



Rheinmetall Group

#### Solid balance sheet

## Rising pension liabilities, but current expenses stable



\* Discount rate for German pension liabilities of Rheinmetall





#### Despite a solid balance sheet

### Moody's has initiated review process of investment grade rating

"The decision to place Rheinmetall's ratings on review for downgrade was triggered by the company's announcement on 29 July 2013 in which it significantly revised downwards its guidance for its performance in the current fiscal year, driven by the weaker performance of its defence division."

Moody's, August 01, 2013

#### **Analysis:**

Moody's review process triggered by operational weakness of the Defence division

#### **Action:**

- Implementing restructuring measures to improve cost base
- Acquiring further orders to secure future sales with good profitability
- Generating cash flow

Capital Markets Day 12/13 September 2013

© Rheinmetall 2013

-





## Outlook 2013 updated

### **Defence reduced, Automotive confirmed**

_		<b>Sales</b> in € billion		<b>EBIT</b> in € million
	Original	Updated	Original	Updated
Group	4.8 - 4.9	4.7 - 4.8	240 - 260*	180 - 200*
	Re	estructuring costs	60 - 80	75 - 85
Defence	2.4	2.3	130**	60 - 70**
Restructuring costs			40 - 50	40 - 50
Automotive	2.4 - 2.5	2.4 - 2.5	140**	140**
Restructuring costs			20 - 30	35

<sup>\*</sup> Including holding costs, before restructuring costs

<sup>\*\*</sup> Before restructuring costs



### What's on the CMD agenda?

#### **Objectives of this presentation**

Provide a brief overview on group financials as of H1

9

Submit a further update on progress of the restructuring programs

Explain the reasons for the operational underperformance in 2013

Reveal the major drivers and required conditions to achieve our targets 2015

Provide more insight into the Defence business

Capital Markets Day 12/13 September 2013

© Rheinmetall 2013

q





## Update on restructuring programs

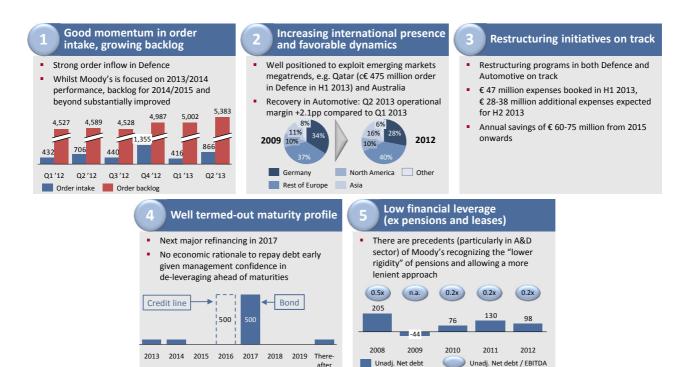
## Reducing capacities in order to handle changed market environment

	Costs	Co	sts 2013	Total	Expected	Full annual
	2012	H1	H2e	reduction of employees until 2015	savings 2014	savings from 2015
Combat Systems (esp. Tracked Vehicles)	17	1		150 - 170		
Electronic Solutions (esp. Air Defence Zurich)	3	0		100 - 130		
Wheeled Vehicles (esp. Logistic Vehicles)	0	25		250		
Total Defence	20	26	14 - 24	500 - 550	~15	40 - 50
Hardparts (esp. Pistons Thionville/Neckarsulm)	0	14		370		
Mechatronics (esp. merging Neuss/Nettetal)	0	7		100		
Total Automotive	0	21	14	470	~10	20 - 25

- More detail on major Defence programs at a later stage in this presentation
- More detail on Automotive programs in the presentation of Dr. Merten



#### **Key strengths of Rheinmetall**







## What's on the CMD agenda? Objectives of this presentation


Provide a brief overview on group financials as of H1

Submit a further update on progress of the restructuring programs

Explain the reasons for the operational underperformance in 2013

Reveal the major drivers and required conditions to achieve our targets 2015

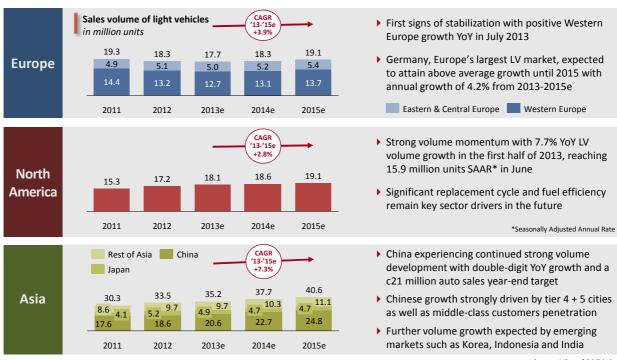
Provide more insight into the Defence business







## Rheinmetall 2015 – Automotive **Automotive sector shows return to growth**



Source: IHS as of Q3/2013





## Rheinmetall 2015 – Automotive **Growth and earnings targets**

- In a continuously growing Automotive market, Automotive wants to exceed sector growth slightly and, together with the Chinese JVs, exceed sector growth clearly
- From 2015, more than one third of sales should be generated in regions outside of Europe. Special emphasis lies on markets in India and China
- Assuming a stable market environment, Rheinmetall Automotive envisages an EBIT margin of 8% from 2015

Capital Markets Day 12/13 September 2013

© Rheinmetall 2013


10





# Rheinmetall 2015 – Automotive **Key drivers to achieve Automotive targets**

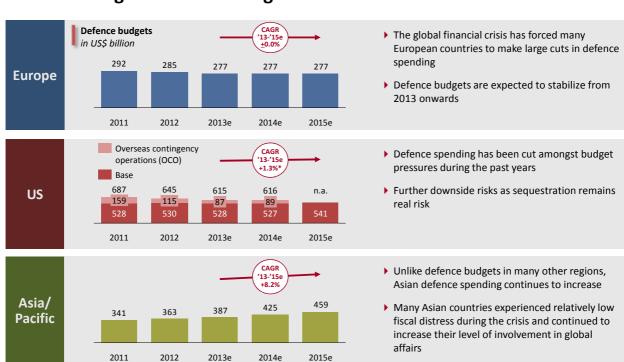
- A stable Automotive cycle including a recovery in Western Europe
- Still growing markets in China and USA
- Strong pipeline of innovative Mechatronics products
- Selective growth strategy in Hardparts
- Stronger focus on production sites outside Europe
- Restructuring measures in Western European plants 2013 will fully pay off from 2015 onwards
- Encouraging development in the first 8 months 2013 confirming the FY Automotive guidance







## Rheinmetall 2015 - Defence Defence budgets are stabilizing



2015e

2014e

\* CAGR based on Base figures, OCO not available for 2015 Capital Markets Day 12/13 September 2013

2011

Sources: European Defence Budget as per Frost & Sullivan; US Defence Budget as per US Defence Budget as per DoD Fiscal Year 2014 Budget Request as of April 2013; APAC Defence Spending as per Marketline as of August 2013



## Rheinmetall 2015 – Defence **Growth and earnings targets**

- From 2014, we want to **grow organically** and gain market share
- From 2015, about 50% of our sales should be generated with **customers from outside Europe**
- We see growth potential especially in Asia and Australia
- After the successful completion of restructuring, Rheinmetall Defence expects an operational EBIT margin of 10%

Capital Markets Day 12/13 September 2013

© Rheinmetall 201

1





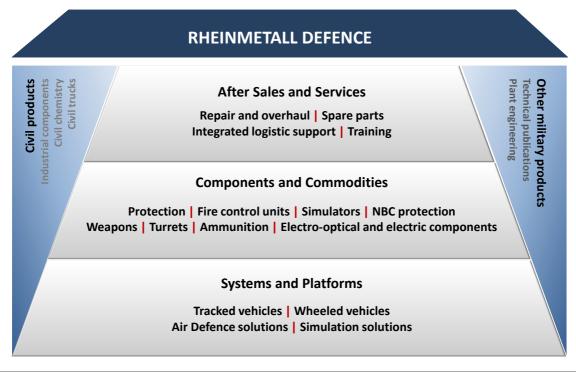
## Organizational overview - Divisions established in 2012

#### RHEINMETALL DEFENCE Sales: € 2.3 billion Employees: 9,600 **Electronic Solutions Wheeled Vehicles Combat Systems** Sales: € 1.1 billion Sales: € 0.7 billion Sales: € 0.6 billion Combat Platforms Air Defence Systems Logistic Vehicles Infantry **Defence Electronics Tactical Vehicles Protection Systems Electro-Optics Customer Service Propulsion Systems** Simulation and Training **Combat International**

Sales figures fiscal year 2012, inter-company sales consolidated, employees per year's end



#### Business model – Rheinmetall Defence as a systems provider



Capital Markets Day 12/13 September 2013

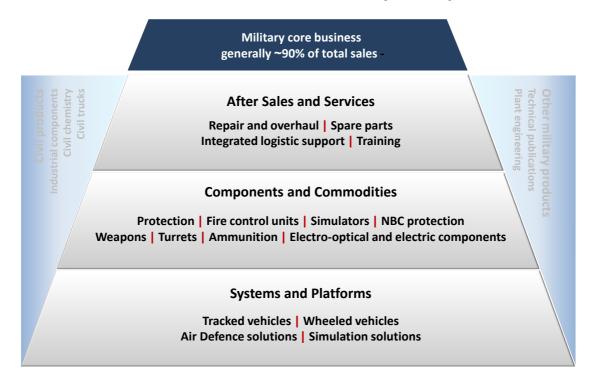
© Rheinmetall 2013

21





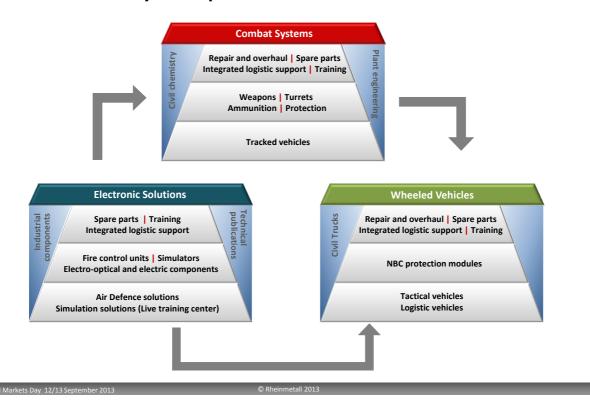
## Business model – Rheinmetall Defence as a systems provider



Capital Markets Day 12/13 September 2013 © Rheinmetall 2013 22

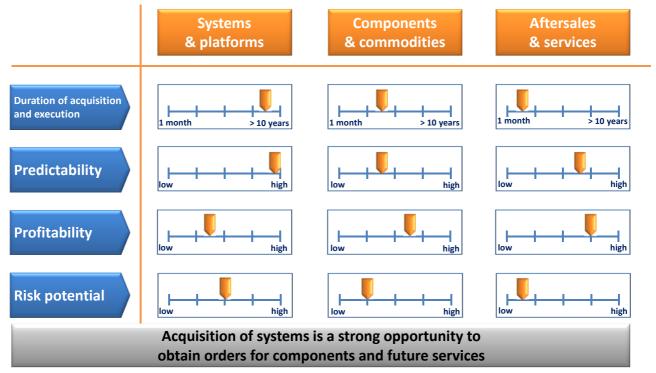


### Each division is a systems provider





## **Characteristics of the broad Defence product portfolio**



Capital Markets Day 12/13 September 2013 © Rheinmetall 2013 **24** 



## **Example for a Rheinmetall system: Boxer IFV with LANCE turret**



Capital Markets Day 12/13 September 201

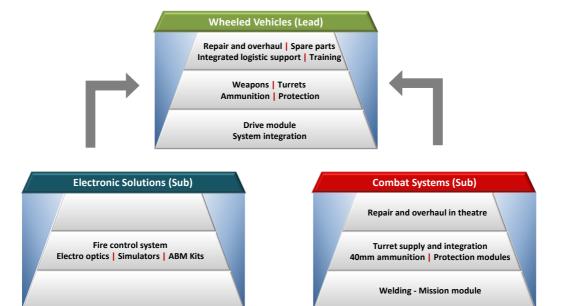
© Rheinmetall 2013

25



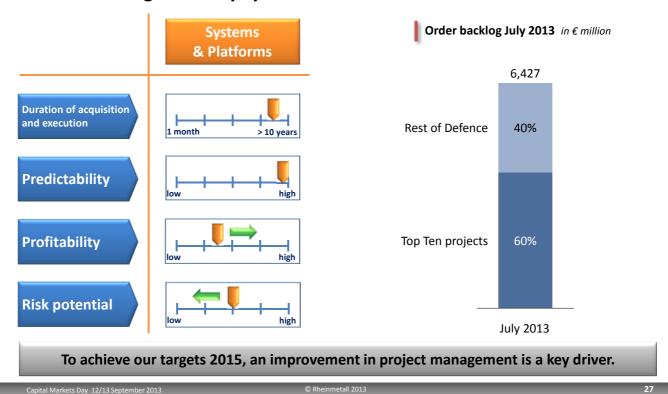


## **Example for the system house approach: Boxer IFV with LANCE turret**



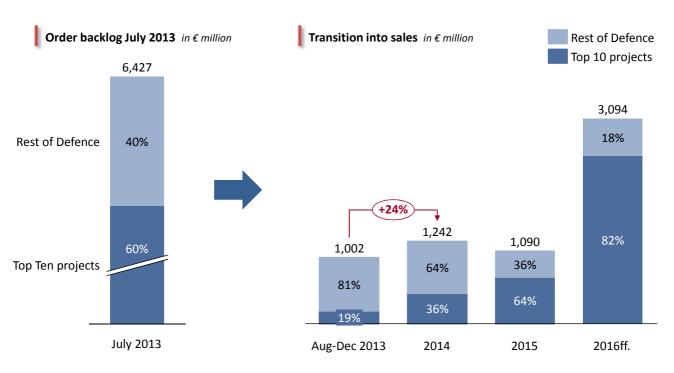


#### Order backlog driven by systems business



Rheinmetall Defence

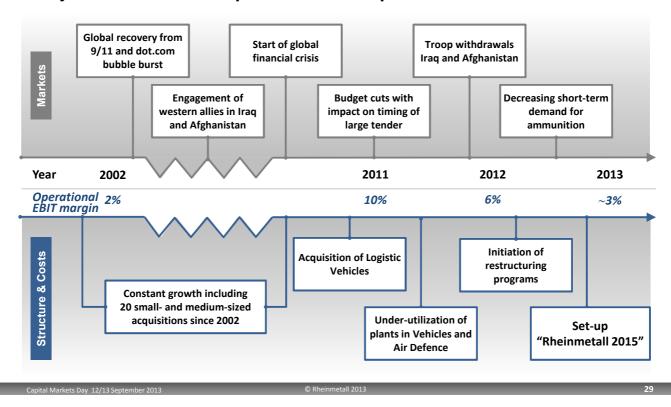
## Order backlog is backbone for topline growth in the mid term



Capital Markets Day 12/13 September 2013 © Rheinmetall 2013 28

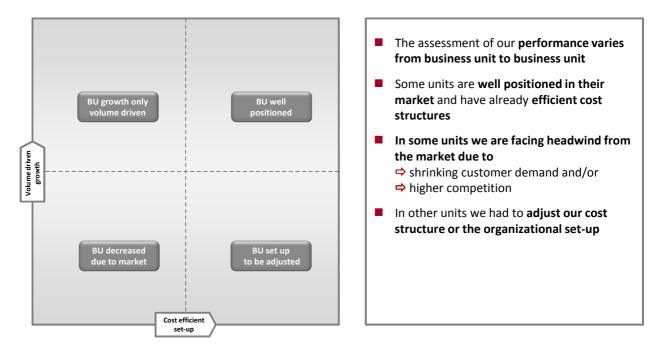


#### Major reasons for the operational underperformance since 2011



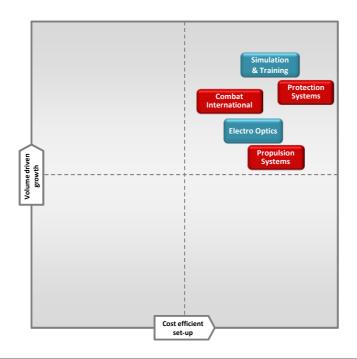


#### Performance since 2011: Assessment of business units





### Performance since 2011: Five business units are running well



- 5 of 11 business units are running well
- Propulsion, Protection, Simulation, Combat International, Simulation and Electro-optics are in good shape: volume driven and high EBIT
- Business highlights in the last three years have been
  - ⇒ growth story South Africa (RDM)
  - ⇒ the TAPV order in Canada (€ 160 million)
  - market entry in Russia for Simulation & Training







Capital Markets Day 12/13 September 201

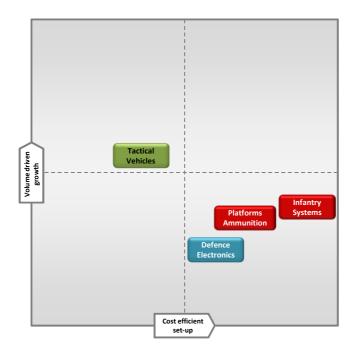
© Rheinmetall 2013

3





## Performance since 2011: Temporary setback in the ammunition sector



- Infantry and the ammunition part of Combat Platforms face market pressure in 2013
- Defence Electronics will be merged with Electro Optics and Air Defence in order to gain synergies in terms of marketing and R&D
- Within Tactical Vehicles the Algerian Fox Program is progressing well, sales growth came from the ramp-up of the Dutch Boxer program

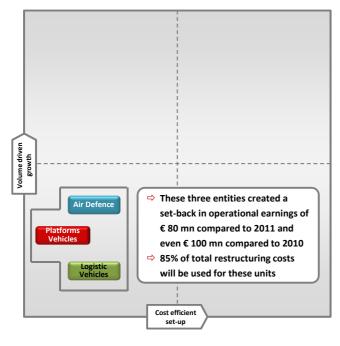








#### Performance since 2011: Focus on three restructuring programs



- Logistic Vehicles saw a continuous downturn in sales from 2011 to 2013 leading to underutilization of the Vienna plant. The significant restructuring program will be completed in Q4/2013 Q1/2014
- The workforce reduction for Air Defence derives from a very low order intake in 2011 and will be completed in Q1/2014
- Restructuring of Tracked Vehicles is the most challenging program. This unit struggles due to inefficiencies in project management, leading to cost overruns and overcapacities in the R&D sector.







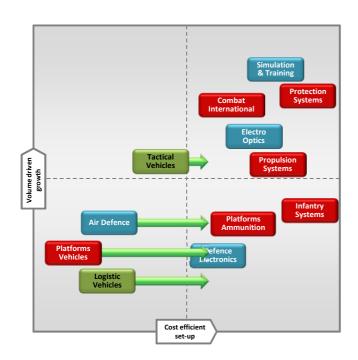
Capital Markets Day 12/12 September 201

© Rheinmetall 2013





## Performance since 2011: The drivers for improvement are identified



- Restructuring programs are important drivers and we are confident to bring the affected units back on track
- In addition, the expected market recovery in the ammunition sector will raise profitability of the group
- Capturing of new markets with established products like the Boxer will lead to profitable growth
- Despite the mentioned issues we have to focus on the improvement of our project management in the systems business and especially in Tracked Vehicles





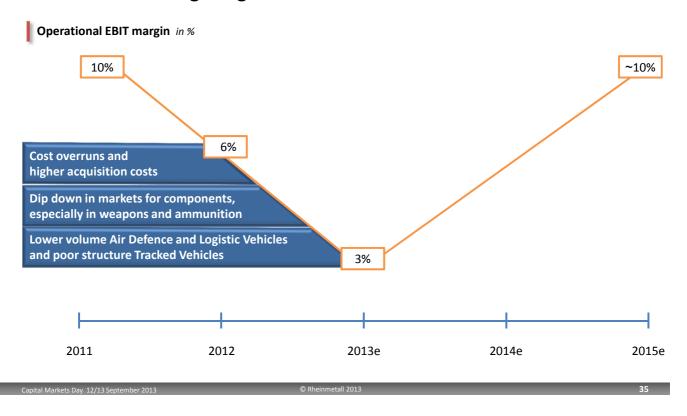






#### Rheinmetall 2015 – Defence

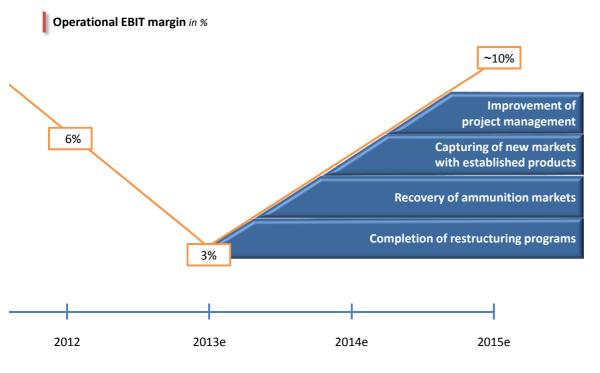
### Growth and earnings targets continue to be achievable





#### Rheinmetall 2015 – Defence

## Growth and earnings targets continue to be achievable



#### **Financial Diary**

November 8, 2013	Q3 2013

#### Disclaimer

This presentation contains "forward-looking statements" within the meaning of the US Private Securities Litigation Reform Act of 1995 with respect to Rheinmetall's financial condition, results of operations and businesses and certain of Rheinmetall's plans and objectives. These forward-looking statements reflect the current views of Rheinmetall's management with respect to future events. In particular, such forward-looking statements include the financial guidance contained in the outlook 2013.

Forward-looking statements are sometimes, but not always, identified by their use of a date in the future or such words as "will", "anticipates", "aims", "could", "may", "should", "expects", "believes", "intends", "plans" or "targets". By their nature, forward-looking statements are inherently predictive, speculative and involve risk and uncertainty because they relate to events and depend on circumstances that will occur in the future. There are a number of factors that could cause actual results and developments to differ materially from those expressed or implied by these forward-looking statements. In particular, such factors may have a material adverse effect on the costs and revenue development of Rheinmetall. Further, the economic downturn in Rheinmetall's markets, and changes in interest and currency exchange rates, may also have an impact on Rheinmetall's business development and the availability of financing on favorable conditions. The factors that could affect Rheinmetall's future financial results are discussed more fully in Rheinmetall's most recent annual and quarterly reports which can be found on its website at www.rheinmetall.com.

All written or oral forward-looking statements attributable to Rheinmetall or any group company of Rheinmetall or any persons acting on their behalf contained in or made in connection with this presentation are expressly qualified in their entirety by factors of the kind referred to above. No assurances can be given that the forward-looking statements in this presentation will be realized. Except as otherwise stated herein and as may be required to comply with applicable law and regulations, Rheinmetall does not intend to update these forward-looking statements and does not undertake any obligation to do so. This presentation does not constitute an offering of securities or otherwise constitute an invitation or inducement to any person to underwrite, subscribe for or otherwise acquire or dispose of securities in Rheinmetall AG or any of its direct or indirect subsidiaries.